We are IntechOpen, the world's leading publisher of Open Access books Built by scientists, for scientists



116,000





Our authors are among the

TOP 1% most cited scientists





WEB OF SCIENCE

Selection of our books indexed in the Book Citation Index in Web of Science™ Core Collection (BKCI)

# Interested in publishing with us? Contact book.department@intechopen.com

Numbers displayed above are based on latest data collected. For more information visit www.intechopen.com



## **Granular Flow: From Dilute to Jammed States**

Hao Shi, Dalila Vescovi, Abhinendra Singh, Sudeshna Roy, Vanessa Magnanimo and Stefan Luding

Additional information is available at the end of the chapter

http://dx.doi.org/10.5772/intechopen.68465

#### Abstract

Particulate systems and granular matter display dynamic or static, fluid- or solid-like states, respectively, or both at the same time. The mystery of bridging the gap between the particulate, microscopic state and the macroscopic, continuum description is one of the challenges of modern research. This book chapter gives an overview of recent progress and some new insights about the collective mechanical behavior of granular, deformable particles.

**Keywords:** rheology, solid-fluid granular behavior, micro-macro transition, numerical simulations

### 1. Introduction

Dune migration, landslides, avalanches, and silo instability are a few examples of systems where granular materials play an important role. Furthermore, handling and transport of these materials are central to many industries such as pharmaceutical, agricultural, mining, and construction and pose many open questions to the researchers. In spite of their ubiquity, understanding and predicting the flow behavior of granular materials is still a major challenge for science and industry. Even in a seemingly simple system such as dry sand, the presence of large numbers of internal degrees of freedom leads to highly nonlinear effects making it difficult to relate the microscopic grain-level properties to the macroscopic bulk behavior.

Granular systems can show properties commonly associated with either solid or liquid. They can behave like a fluid, that is, yielding under an applied shear stress. On the other hand, they



can also behave like solids, being able to resist applied stresses without deforming, showing also interesting anisotropic structure (contact-and force-networks) [1, 2]. Lucretius (ca. 98–55 B.C.) was among the first ones to recognize this interesting behavior of soil-like materials, when he wrote "One can scoop up poppy seeds with a ladle as easily as if they were water and, when dipping the ladle, the seeds flow in a continuous stream" [3].Granular materials exhibit solid-like behavior if the particles are packed densely enough and a network of persistent contacts develops within the medium, resulting in a mechanically stable jammed structure of the particles. On the other hand, when the grains are widely spaced and free to move in any direction, interacting only through collisions, the medium is unjammed and behaves like a fluid [4].

Due to their microscopic, discrete nature and their interesting macroscopic, bulk behavior response, granular materials are studied using both discrete and continuum mechanics frameworks. In the realm of the discrete approach, several numerical techniques that are able to reproduce the single particle motions with the given micromechanical properties of the grains have been developed. In such an approach, the dynamic behavior is studied by integrating the Newton's equations of motion for each grain using micromechanical properties and specific interaction law. Following the pioneer work by Goldhirsch [5, 6], several numerical techniques have been developed to obtain continuum fields from discrete particle data.

Using these numerical methods, one can study the flow behavior of the idealized grains, characterized by some specific micromechanical properties, which might not exist in the nature, but is helpful in understanding the underlying physics of their global behavior. In spite of their versatile applicability and benefits, these numerical methods have limitations such as excessive computational requirements, round off or truncation errors, and an intrinsic dynamic that is sometimes not reflecting the experimental reality. On the other hand, continuum models give a macroscopic view to investigate granular material behaviors. Continuum mechanics theories solve the conservation equations for the whole medium, that is, the balance of mass, momentum, and when necessary, energy. Although the balance laws are easily deducible, defining the constitutive relations poses the bigger challenge. The latter relate stresses and strains taking into account the physics of the grain-grain interaction.

The goal of the present book chapter is to study the constitutive behavior of granular systems using particle, numerical simulations, and micro-macro transition. In particular, we focus on the different mechanical responses of a granular material in dense and dilute conditions, corresponding to the fluid and solid behaviors, respectively. In order to systematically analyze the influence of some crucial material parameters, which affect the flow behavior, we focus on an idealized material composed of frictionless, spherical particles, in the absence of any interstitial fluids. Moreover, in order to concentrate on the rheology of particulate systems, disregarding boundary effects, we have considered two system setups which allow simulating steady and homogeneous flows.

This chapter is organized as follows. Section 2 introduces the general rheological framework to describe the flow behavior of granular materials. In the same section, we also briefly review some existing granular rheological models. The particle simulations along with micro-macro transition are introduced in Section 3, where different system setups that are used to study the steady and homogeneous granular flows are shown. Finally, in Section 4,

we present a comprehensive comparison of the existing simulation data with frictionless particles in dilute and dense regimes. In the same section, we highlight the effect of various micromechanical properties (coefficient of restitution, polydispersity, and particle stiffness) on the macroscopic fields (stresses and volume fraction). We present a comparison of these results with the theoretical models in two regimes: the kinetic theory in the dilute regime, and a recently proposed generalized rheological model in the dense regime.

## 2. Granular rheology

#### 2.1. A micromechanical based continuum approach

Despite the fact that granular materials are discontinuous media, their behavior is commonly described by a continuum approach. Continuum mechanics theories solve the conservation equations of the whole medium, that is, the balance of mass, momentum, and when necessary, energy. Although the balance laws are easily deducible, the big challenge is the definition of the constitutive relations, that is, the rheology. The latter captures the macroscopic behavior of the system, incorporating the microscale grain-grain interaction dynamics.

A granular flow can undergo different behaviors depending on both properties at the particle level and the macroscopic characteristic of the flow (i.e., velocity and concentration). At the microscopic level, each particle is characterized by its shape, dimension, material, and contact properties. For the sake of simplicity, in this chapter an assembly of identical spheres, of diameter *d*, density  $\rho_p$ , and equivalent linear contact stiffness  $k_n$  is considered. The density of the continuum medium can be computed as the product of the particle density and the volume fraction,  $\nu$ , defined as the fractional, local volume occupied by the spheres:  $\rho = \rho_p \nu$ . Given that each grain *i* moves with velocity  $v_i$ , the macroscopic velocity of *N*-particles flow in a volume *V* can be defined as the average  $u = \frac{1}{V} \sum_{i=1}^{N} v_i$ . Similarly, we can introduce the strain-rate tensor, calculated as the symmetric part of the velocity gradient. Its off-diagonal components describe the shear rate between two Cartesian directions and are often used as control parameters to describe flow problems. In particular, considering a granular system with mean flow in the x-direction only and sheared along the y-direction, we introduce the shear rate as  $\dot{\gamma} = 2\dot{\varepsilon}_{xy} = \partial u_x / \partial y$ . Finally, in continuum mechanics, the stress tensor,  $\sigma$ , represents the manner in which force is internally transmitted. Each component of the stress tensor,  $\sigma_{ii}$  represents the force in the *i*-direction on a surface with inward pointing normal unit vector in the *j*-direction. The isotropic part of the stress tensor is the hydrostatic stress or pressure p, while the shear stress  $\tau$  is proportional to the second invariant of the stress tensor. A detailed description of how to calculate strain rate and stress tensors in the case of granular assemblies will be provided in Section 2.2.

In the framework of continuum mechanics, dimensionless numbers are often introduced in order to describe the material behavior. These dimensionless numbers are defined as the ratio of different time scales or forces, thus signifying the relative dominance of one phenomenon over another.

In the case of granular flows, the macroscopic time scale associated with the shear rate parallel to the flow plays an important role. Then, it is convenient to scale all the quantities using the particle diameter, particle density, and shear rate  $\dot{\gamma}$ , so that the dimensionless pressure and stiffness are given as  $p/(\rho_p d^2 \dot{\gamma}^2)$  and  $k_n/(\rho_p d^3 \dot{\gamma}^2)$ , respectively. On the other hand, when particle deformability becomes relevant, quantities are usually made dimensionless using the particle stiffness; pressure and shear rate are then expressed as  $p d/k_n$  and  $\dot{\gamma} \sqrt{(\rho_p d^3/k_n)}$ . In the following sections, we will see how these dimensionless numbers are used to characterize

granular flows in their different regimes, namely fluid-like and solid-like.

#### 2.2. Continuum models

In the early modeling attempts, granular flow is envisaged as existing in either dense solid-like or loose gas-like regimes. Early works using shear cell experiments observed these regimes by varying the shear rate and allowing the bed to dilate or compact. Granular materials exhibit solid-like behavior if the particles are packed densely enough and a network of persistent contacts develops within the medium, resulting in a jammed mechanically stable structure of the particles. On the other hand, when the grains are widely spaced and free to move in any direction, interacting only through collisions, the medium is unjammed and behaves like a fluid [7].

In the fluid-like limit, the system is very dilute and the grains interact mainly through binary, instantaneous, uncorrelated collisions. One of the first rheological models for granular flows in this regime was proposed in 1954 by Bagnold [8]. This empirical model, derived from experiments in two-dimensional plane shear flows, basically states that the stresses are proportional to the square of the strain rate. This simple law, now known as "Bagnold scaling," has been the first to understand the physics of granular dynamics at large deformations and has been verified for dry grains in a number of experimental and numerical studies [9–12]. In the fluid-like regime, the generalization of kinetic theory of granular gases provides a meaningful hydrodynamic description.

On the other hand, when the system is very dense, its response is governed by the enduring contacts among grains, which are involved in force chains; the deformations are extremely slow because the entire network of contacts has to be continuously rearranged (jammed structure). In these conditions, the granular material behaves like a solid, showing an elastic response in which stresses are rate independent. The corresponding flow regime is usually referred to as quasi-static. Slowly deforming quasi-static dense granular material has been mainly investigated in the framework of geo-mechanics. There, the majority of the constitutive models are based on the theories of elasto-plasticity and visco-plasticity [13–16], and many of them have been conceived by starting from the well-known critical state theory [17, 18].

In the transition phase, the grains interact via both force chains and collisions. None of the models cited above is able to deal with this phase-transition of granular materials from a solid-like to a fluid-like state and vice-versa. Intensive studies of the granular rheology at the phase transition have been conducted in the last decades, for example, by Campbell [19], Ji and

Shen [20, 21], and Chialvo et al. [22] using 3D simulations of soft frictional spheres at imposed volume fractions. In these works, the authors derived a flow-map of the various flow regimes and analyzed the transition areas. In particular, they found that, for a collection of particles, the solid-fluid transition occurs in the limit of zero confining pressure at the critical volume fraction  $v_c$ . Then the solid-like regime, in which stresses are independent of shear rate, occurs for volume fractions  $v > v_c$ , whereas, at volume fractions  $v < v_c$  the system shows a fluid-like behavior with stresses scaling with the square of the shear rate. In the proximity of the critical volume fraction, a continuous transition between the two extreme regimes takes place, for which the rheological behavior is still not fully understood.

More recently, new theories have been developed to model the phase transition. The French research group GDR-MiDi [23] has suggested that dense granular materials obey a local, phenomenological rheology, known as  $\mu$ (I)-rheology, that can be expressed in terms of relations between three nondimensional quantities: volume fraction, shear to normal stress ratio, usually called  $\mu$ , and inertial parameter *I*. The latter is defined as the ratio of the time scales associated with the motion perpendicular and parallel to the flow:  $I = \dot{\gamma} d \sqrt{\rho_p/p}$  [24, 25]. The inertial number provides an estimate of the local rapidity of the flow, with respect to pressure, and is of significance in dynamic/inertial flows, as shown in Ref. [26]. In dense, quasi-static flows, particles interact by enduring contacts and inertial effects are negligible, that is *I* goes to

zero. Two main assumptions on the basis of the  $\mu$ (I)-rheology are: (i) perfectly rigid (i.e., nondeformable) particles and (ii) homogeneous flow. Various constitutive relations, based on the GDR-MiDi rheology, have been developed [9, 27–29] in order to extend the validity of the model. In particular, the influence of particle deformability has been accounted for in the soft  $\mu$ (I)-rheology proposed in Refs. [30–32].

Below we present a summary of the two continuum theories that well describe the flow behavior in the limits and their extension to the intermediate regime. Kinetic theory in its standard form (SKT) provides a meaningful hydrodynamic description for frictionless particles in the very dilute regime, while  $\mu(I)$ -rheology holds for both frictionless and frictional particles for dense flows. It is important to mention that both theories work only for ideal systems, made of rigid, perfectly elastic, monodisperse particles. Finally, the extension of  $\mu(I)$ -rheology to deal with soft and deformable particles is also introduced.

#### 2.2.1. Standard kinetic theory (SKT)

This section is largely based on the notable works of Brilliantov et al. [33], Garzo et al. [34, 35], Goldhirsch [6, 36], and Pöschel et al. [37].

The term "granular gas" is used in analogy with a (classical) molecular gas, where the molecules are widely separated and are free to move in all directions, interacting only through instantaneous, uncorrelated collisions. The main differences between molecular and granular gases are that in the latter case part of the energy is irreversibly lost whenever particles interact and the absence of strong scale separation. These facts have numerous consequences on the rheology of granular gases, one of which being the sizeable normal stress differences [38]. Analogous to the molecular gases (or liquids), the macroscopic fields velocity and mass density are defined for granular systems [6]. An additional variable of the system, the granular temperature, *T*, is introduced as the mean square of the velocity fluctuations of the grains, in analogy with molecular gases, quantitatively describing the degree of agitation of the system.

Following the statistical mechanics approach, the kinetic theory of granular gases rigorously derives the set of partial differential equations given by the conservation laws of mass, momentum, and energy (the latter describing the time development of the granular temperature) for the dilute gas of inelastically colliding particles.

In this section, we summarize the standard kinetic theory (SKT) for the case of steady and homogeneous flows for a collection of ideal particles, that is, they are rigid, monodisperse, frictionless with diameter, d, and density,  $\rho_p$ . In this case, the mass balance is automatically satisfied, the momentum balance trivially asserts that the pressure, p, and the shear stress,  $\tau$ , are homogeneous and the flow is totally governed by the balance of energy, which reduces to

$$\Gamma = \tau \dot{\gamma} \tag{1}$$

where  $\Gamma$  is the rate of energy dissipation due to collisions and  $\gamma$  is the shear rate. The constitutive relations for p,  $\tau$ , and  $\Gamma$  are given as [39]

$$p = \rho_p f_1 T$$
  

$$\tau = \rho_p df_2 T^{1/2} \dot{\gamma}$$
  

$$\Gamma = \frac{\rho_p}{d} f_3 T^{3/2}$$
(2)

where,  $f_1$ ,  $f_2$ , and  $f_3$ , are explicit functions of the volume fraction  $\nu$  and the coefficient of restitution,  $e_n$ , (ratio of precollisional to postcollisional relative velocity between colliding particles in the normal impact direction), and are listed in **Table 1**.

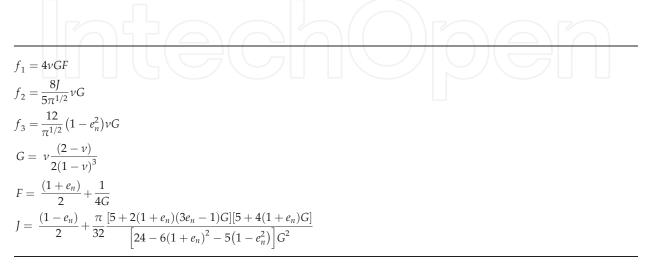


Table 1. List of coefficients as introduced in the constitutive relations of SKT (standard kinetic theory).

Further, by substituting the constitutive relations for  $\tau$  and  $\Gamma$  into the energy balance, the granular temperature drops out, so that the pressure becomes proportional to the square of the strain rate (Bagnold scaling [8])

$$p = \rho_{\nu} d^2 f_1 \dot{\gamma}^2 \tag{3}$$

SKT was rigorously derived under very restrictive assumptions. In particular, the granular system is assumed to be monodisperse and composed of spherical, frictionless, and rigid particles, interacting only through binary and uncorrelated collisions [7, 40, 41]. Several modifications to the SKT have been introduced in the literature accounting for different effects: interparticle friction [4, 7, 42–44], nonsphericity [45], or polydispersity [46]. As one example, Jenkins [47, 48] extended the kinetic theory to account for the existence of correlated motion among particles at high concentration.

#### 2.2.2. Traditional $\mu(I)$ rheology

A convincing, yet simple phenomenological model that predicts the flow behavior in moderateto-dense regime is the  $\mu(I)$  rheology. Once again, this rheological law is based on the assumption of homogeneous flow of idealized rigid, monodisperse particles, though the extra constraint of frictionless particles can be dropped. According to this empirical model, only three dimensionless variables are relevant for steady shear flows of granular materials: the volume fraction  $\nu$ , the shear stress to normal stress ratio  $\mu = \tau/p$ , and the inertial number *I* [9, 23, 28]. The collaborative study GDR-Midi showed the data collapse for various shear geometries such as inclined plane, rotating drum, and annular shear when analyzed in terms of the inertial number.  $\mu(I)$  rheology in the standard form is given by

$$\mu = \mu_0 + \frac{(\mu_{\infty} - \mu_0)}{I_0/I + 1} \tag{4}$$

with  $\mu_0$ ,  $\mu_{\infty}$ , and  $I_0$  being dimensionless, material parameters which are affected by the micromechanical properties of the grains [49].

To account for the polydispersity of particles, the generalized inertial number taking into account the average diameters of the particles was introduced by [50]. Traditional  $\mu$ (I) rheology had been successful in describing the flow behavior of homogeneous flows (both dense and fast). But it has failed to capture the slow and nonhomogeneous flow, where a shear rate gradient is present. Researchers have made significant efforts into developing nonlocal models for granular flows [51].

#### 2.2.3. Soft $\mu(I)$ rheology

When particles are not perfectly rigid, instead they have a finite stiffness (or softness), the binary collision time is nonzero and hence presents an additional timescale, which is ignored in the standard inertial number phenomenology. A dimensionless number signifying the finite softness of the particles is the dimensionless pressure  $p^* = pd/k_n$ , which is needed to describe the flow behavior, as proposed recently in Refs. [30–32].

$$\mu(I, p^*) = \mu(I) \left( 1 - \left(\frac{p^*}{p_0^*}\right)^{0.5} \right)$$
(5)

with the dimensionless pressure  $p^*$  being the characteristic pressure at which this correction becomes considerable.

The other dimensionless number needed for the full flow characterization is the volume fraction v. In case of rigid particles under shear, the packing will dilate and hence v depends only on the inertial number *I*. On the other hand, a packing made up of soft particles will dilate due to shear, at the same time pressure will lead the compression of the particles. Hence v depends on both *I* and  $p^*$  as

$$\nu(I, p^*) = \nu_c \left(1 + \frac{p^*}{p_c^*}\right) \left(1 - \frac{I\sqrt{\nu}}{I_c}\right) \tag{6}$$

where  $I_c$  and  $p_c^*$  are material dependent dimensionless quantities [49, 52] and  $v_c$  is the critical volume fraction, governing the fluid-solid transitions introduced in the previous section. Its dependence on the polydispersity of the system will be discussed in Section 4.

#### 3. Numerical simulations

Since a few decades, dynamic particle simulations have been a strong tool to tackle many challenging issues related to understanding the flow behavior of particulate systems.

The molecular dynamics or discrete element methods (DEM) is the term given to the numerical procedure, which is used to simulate assemblies of discrete particles. Molecular dynamics (MD) was originally introduced to simulate the motion of molecules [53–55]. It is essentially the simultaneous numerical solution of Newton's equation for the motion of individual particles, for which the position, velocity, and acceleration are computed at each time step. Through averaging of positions, velocities, and forces of the particles, the macroscopic fields of the whole system, such as the density, mean velocity, and stresses can be obtained in terms of the micromechanical properties. This helps in revealing insights of the behavior of granular materials, which cannot be captured by experiments. In particular, with MD methods, the role of micromechanical properties of the grains on the macroscopic collective behavior of the system can be analyzed.

Particle simulation methods include three different techniques: The discrete element method (DEM), the event-driven (ED), and the contact dynamics method (CD). All these methods simulate the inelastic and frictional nature of the contacts among grains through microscopic coefficients (i.e., the coefficients of restitutions and the interparticle friction coefficient). In DEM, deformations of particles during contacts are modeled allowing a finite overlap between grains, whereas in the other two methods, the particles are assumed to be infinitely rigid. Since the results presented in this chapter are obtained by using DEM simulations, below we briefly

present an overview of DEM. Readers interested in the latter two methods are referred to Refs. [56–58].

#### 3.1. Discrete element method (DEM)

The discrete element method (DEM) is a family of numerical methods for simulating the motion of large numbers of particles. In DEM, the material is modeled as consisting of finite number of discrete particles, with given micromechanical properties. The interactions between particles are treated as dynamic processes with states of equilibrium developing when the internal forces balance. As previously stated, the granular material is considered as a collection of discrete particles interacting through contact forces. Since the realistic modeling of the deformations of the particles is extremely complicated, the grains are assumed to be nondeformable spheres which are allowed to overlap [58]. The general DEM approach involves three stages: (i) detecting the contacts between elements; (ii) calculating the interaction forces among grains; and (iii) computing the acceleration of each particle by numerical integrating the Newton's equations of motion while combining all interaction forces. This three-stage process is repeated until the entire simulation is complete. Based on the fundamental simulation flow, a large variety of modified codes exist and often differ only in terms of the contact model and some techniques used in the interaction force calculations or the contact detection.

In this chapter, we focus on the standard linear spring-dashpot (LSD) model. Considering two particles, *i* and *j*, of diameter *d* and density  $\rho_p$  (i.e., mass  $m = \rho_p \pi d^3/6$ ), their contact leads to the normal (in the direction connecting the centers of the two particles in contact) and tangential components of forces as

$$F_{ij}^n = -k_n \delta_{ij}^n - \eta_n \dot{\delta}_{ij}^n \quad F_{ij}^t = -k_t \delta_{ij}^t - \eta_t \dot{\delta}_{ij}^t \tag{7}$$

where  $\delta_{ij}^n$  and  $\delta_{ij}^t$  are the normal and tangential component of the overlap at the contact among particle *i* and particle *j*,  $k_n$ , and  $k_t$  the spring stiffness constants, and  $\eta_n$  and  $\eta_t$  the viscous damping coefficients, representing the energy dissipation at the contact, and dots stand for the time derivative. Tangential force is bounded by the Coulomb criterion  $|F_{ij}t| < \mu_p F_{ij}^n$  with particle friction coefficient  $\mu_p$ . The resulting contact force vector is then  $F_{ij} = F_{ij}^n n + F_{ij}t$ , being *n* and *t* the normal and tangential unit vectors at the contact.

Collisions may be described using the coefficients of normal and tangential restitution,  $e_n$  and  $e_t$ , respectively, relating the pre-collisional and post-collisional relative velocities. For the spring-dashpot model, the following relations between the coefficients of restitution, the spring constants and the damping coefficients hold [59]

$$\gamma_n = \sqrt{\frac{4mk_n(\log e_n)^2}{\pi^2 + (\log e_n)^2}}, \quad \gamma_t = \sqrt{\frac{8mk_t(\log e_t)^2}{7[\pi^2 + (\log e_t)^2]'}}, \quad k_t = \frac{2k_n[\pi^2 + (\log e_t)^2]}{7[\pi^2 + (\log e_n)^2]}.$$
(8)

#### 3.2. Micro-macro transition

A research goal in the granular community is to derive macroscopic continuum models based on relevant micromechanical properties. This means to bridge the gap between the microscopic properties and the macroscopic mechanical behavior. The methods and tools for this so-called micro-macro transition are often applied to small so-called representative volume elements (RVEs), where all particles can be assumed to behave similarly. Note that both timeand space-averaging are required to obtain reasonable statistics, the latter being appropriate in the case of steady states.

As previously introduced in Section 2.1, the average velocity of N particles in the RVE V gives the macroscopic velocity u, while the strain-rate tensor involves the velocity gradient of the particles

$$\dot{\varepsilon} = \frac{1}{2} \sum_{i=1}^{N} \left( \nabla \boldsymbol{v}_i + \nabla^T \boldsymbol{v}_i \right) \tag{9}$$

being  $v_i$  the velocity of particle *i*. For the particular case of granular systems with mean flow in the *x*-direction only and subjected to shear in the *y*-direction, the shear rate is introduced as  $\dot{\gamma} = 2\dot{\varepsilon}_{xy}$ .

The stress tensor is of particular interest for the description of any continuum medium. In the case of granular assemblies, previous studies have proposed stress-force relationships for idealized granular systems that relate average stress in the assembly to fundamental parameters that are explicitly related to statistical averages of inter-particle load transmission and geometrical arrangement. When referring to a homogeneous volume element *V*, the macroscopic stress tensor  $\sigma$  can be calculated as

$$\boldsymbol{\sigma} = \frac{1}{V} \left[ \sum_{i=1}^{N} m \, \mathbf{V}_{\mathbf{i}} \bigotimes \, \mathbf{V}_{i} - \sum_{i=1}^{N} \sum_{j \neq i} F_{ij} \bigotimes \, l_{ij} \right], \tag{10}$$

where  $F_{ij}$  is the contact force and  $l_{ij}$  the branch vector in between connecting the centers of particles *i* and *j*, and  $V_i = v_i - u$  is the velocity fluctuation of particle *i*. The first and second terms in the previous equation represent the dynamic and static contributions, respectively [5, 60]. The pressure and shear stress are finally defined as

$$p = \frac{1}{3}(\sigma_1 + \sigma_2 + \sigma_3), \ \tau = \sqrt{\frac{(\sigma_1 - \sigma_2)^2 + (\sigma_1 - \sigma_3)^2 + (\sigma_2 - \sigma_3)^2}{2}}$$
(11)

where  $\sigma_1$ ,  $\sigma_2$ ,  $\sigma_3$  are the eigenvalues of the stress tensor in Eq. (10). With the development of computational power, nowadays one can simulate reasonable number of particles in a granular system and retrieve good statistical information by micro-macro procedure. The simulations and coarse-graining presented in this section were undertaken using the discrete element method (DEM) open-source code Mercury-DPM (www.mercurydpm.org).

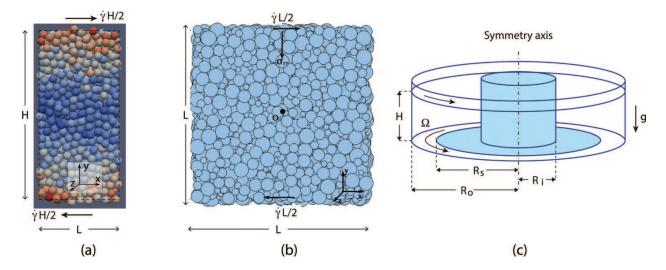
#### 3.3. Simulation setups

There are two popular ways to extract continuum quantities relevant for flow description such as stress, density, and shear rate from the discrete particle data. The traditional one is ensemble averaging of "microscopic" simulations of homogeneous small samples, a set of independent RVEs. A recently developed alternative is to simulate a nonhomogeneous geometry where dynamic, flowing zones and static, high-density zones coexist. By using adequate local averaging over equivalent volume (inside which all particles can be assumed to behave similarly), continuum descriptions in a certain parameter range can be obtained from a single simulation.

In Section 4 we will combine results from (a) simple shear RVE and (b) split-bottom shear cell. The setups are briefly introduced and shown in **Figure 1** (see Refs. [30, 49] for more details) and relevant numerical parameters are reported in **Table 1**. When dimensionless quantities (see Section 2.1) are matched and averaging zones are properly selected, the behaviors from different setups are comparable and a wide flow range can be explored.

#### 3.3.1. Simple shear RVE

The collection of spheres of mean diameter d and density  $\rho_p$ , sheared under steady conditions is considered. Here and in the following, x and y are taken to be the flow and the shearing directions, respectively, and variations along the transversal direction z are ignored. We also introduce the polydispersity w as the ratio between the maximum and the minimum particle diameter. In this simple configuration, the flow is assumed to be one-dimensional such that the horizontal velocity  $u_x$  is the only nonzero component, and the stress tensor reduces to two scalars; the pressure p and the shear stress  $\tau$ . In the steady state, the mass balance equation is automatically satisfied and the divergence of the velocity is zero. The momentum balance equation, in absence of external forces, indicates that both pressure p and shear stress  $\tau$  are constant. Simple shear flows are homogeneous if the horizontal velocity of the medium varies



**Figure 1.** Simulation setups: (a) RVE of monodisperse spheres subjected to constant volume simple shear. The particles have highest kinetic energy near the top and bottom boundaries and lowest near the center in height direction; (b) RVE of polydispersed particles subjected to constant normal stress simple shear; and (c) split-bottom shear cell consisting of a fixed inner part (dark) and a rotating outer part (white).

linearly along the gradient direction and the dominant kinematic variable is its first spatial derivative, the shear rate,  $\dot{\gamma} = \partial u_x / \partial y$ , which is kept constant along the flow depth. The shear is applied using Lees–Edwards periodic boundary conditions in the *y*-direction and periodic boundary conditions are employed in the *x*-and *z*-directions.

Variables governing the problem are the volume fraction  $\nu$  (also known as density/concentration defined as the fraction of volume occupied by the spheres), the pressure p, and the shear stress  $\tau$ . Using DEM simulations, we have performed simulations by using two types of simple shear experiments, that is, (i) constant pressure (here refers to normal stress) or (ii) constant volume boundary conditions. In the former (Figure 1b), pressure and strain rate are held constant, hence density and shear stress are outputs and the system is free to dilate/compact based on the initial volume fraction of the packing. In case of constant volume (Figure 1a), volume fraction and shear strain rate are held constant, so that pressure and shear stress are the outputs. Constant pressure is one of the traditional methods used in the soil mechanics to estimate the shear strength of the material, while constant volume method is used often to understand the flow behavior close to the jamming transition. Shearing under constant-volume conditions is difficult to realize experimentally due to the fundamental characteristic of the behavior of granular materials, however, a pertinent experiment would be the undrained shear test on water-saturated sand where the volume of the whole specimen can be kept constant within the range of experimental error [18]. On the other hand, dense granular flows under constant stress are present under experimental or natural conditions, for example, sand or/and powders sheared in different shear cells [61] or in an avalanche [62].

Constant-volume steady simple shear samples are placed in a cuboid box (**Figure 1a**). The height of the computational domain as H = 20d, with *d* particle diameter, is fixed before we compute the *x*- and *z*-size *L* according to the chosen, fixed, volume fraction *v*. Simulations have been performed using a monodisperse system (w = 1) by systematically changing both the volume fraction *v*, ranging from dilute to dense regime and the particle stiffness  $k_n$  such that the dimensionless shear rate  $\gamma (\rho_p d^3/k_n)^{1/2}$  ranges from  $3 \times 10^{-2}$  to  $3 \times 10^{-4}$ .

In the case of RVE under constant normal stress condition (**Figure 1b**), granular systems with polydispersity w = 2 and w = 3 are considered. The initial length of side is set to *L*, along with the center point in *x*-*y*-plane (marked as *O*), where one always has zero mean field shear velocity during the whole simulation. The normal stress  $\sigma_{yy}$  is kept constant along *y*-direction. In this way, the sample is free to dilate/compact along *y*-direction and smoothly reaches its steady state. In order to investigate the sheared granular flow behavior with different inertia and particle stiffness, we systematically vary both the confined normal stress  $\sigma_n$  and shear strain-rate  $\gamma$  such that the dimensionless stress/softness  $\sigma_{yy}(d/k_n)$  ranges between  $10^{-3}$  and  $10^{-1}$  and the dimensionless shear strain-rate  $\dot{\gamma}(\rho_p d^3/k_n)^{1/2}$  is between  $10^{-5}$  and 1.

#### 3.3.2. Split-bottom ring shear cell

A common feature of natural slow granular flow is the localization of strain in shear bands, which are typically of few particle diameters width. A specialized geometry proposed recently

which allows one to impose an external deformation at constant rate is so-called split-bottom geometry (**Figure 1c**). In this geometry, stable shear bands of arbitrary width can be achieved allowing for a detailed study of microstructure associated with the flow of granular materials in the steady state. Unlike the previous setups, in the split-bottom geometry, the granular material is not sheared directly from the walls, but from the bottom. The bottom of the setup that supports the weight of material above it is split in two parts, the two parts move relative to each other and creates a wide shear band away from sidewalls. The resulting shear band is robust, as its location exhibits simple and mostly grain independent properties.

In this geometry, due to inhomogeneous flow, granular packings with contrasting properties and behavior coexist, that is, high-density static to quasi-static areas and dilated dynamic flowing zones are found in the same system. A superimposed grid meshes the granular bed and averaging is performed within each grid volume. Inside a grid volume all particles are assumed to behave similarly and information for a wide parameter range can be obtained using a single numerical experiment, for example, at increasing pressure levels along the depth of the cell. In the following sections, when presenting data from split-bottom cell simulations, only grid-points in the center of the shear band will be considered, where the shear rate  $\gamma$  is higher than a given threshold (see Refs. [3, 30–32, 63] for details on the data processing). Data in center of the shear band are not affected by boundary effects, so that flow gradients can be neglected and the system can be considered as locally homogeneous. In the split-bottom geometry, the shear rate  $\gamma$  is computed as a function of the relative angular velocity  $\Omega$  between inner and outer cylinders. Details on the geometry setup and numerical parameters adopted for the simulations described in the following section are reported in **Table 2**.

Parameter/Setup	Symbol	Constant Volume	Constant Pressure	Split-Bottom Shear Cell
		Simple Shear	Simple Shear	
Geometry		$L \times H \times L$	L×L×L	$R_s = 40d$
		H = 20d	L = var	$R_i = 0.2R_s$
		L = var		$R_o = 1.3R_s$
				$H = 0.4R_s$
Boundary conditions		Periodic	Periodic	Periodic in azimuthal direction
Number of particles	Ν	2000	4096	37,000
Polydispersity	w	1	2 and 3	2
Coeff. of restitution	e <sub>n</sub>	0.7	0.8	0.8
Volume fraction	ν	0.2–0.68		
Dimensionless stress	$\sigma_{yy}d/k_n$		$10^{-3} - 10^{-1}$	$10^{-8} - 10^{-2}$
Dimensionless shear rate	$\dot{\gamma}(\rho_p d^3/k_n)^{1/2}$	$3 \times 10^{-2}$ - $3 \times 10^{-4}$	$10^{-5} - 10^{0}$	$10^{-2} - 10^{-5}$

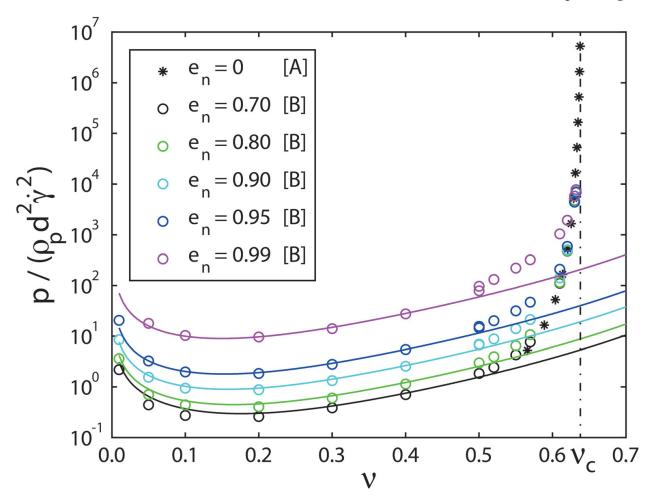
Table 2. Numerical parameters for the three simulation setups.

## 4. Rheological flow behavior

In this section, we compare the results from various flow setups discussed above for low-to-high volume fractions. We vary various particle and contact properties to understand how the particle micromechanical properties influence the macroscopic flow behavior. We have compared different datasets from different setups and/or authors, and numbered as follows: [A] Peyneau et al. [64]; [B] Chialvo and Sundaresan [65]; [C] Shi et al. (unpublished); [D] Singh et al. [30, 63], and [E] Vescovi and Luding [49]. Unless specified, we will only use the data labels in the following discussion for the sake of brevity.

#### 4.1. Influence of coefficient of restitution

**Figure 2** presents a data collection from two different setups and plots the dimensionless pressure against volume fraction. It shows data with constant pressure simulations from data [A] together with the constant volume simulation results of data [B], for frictionless monodisperse rigid



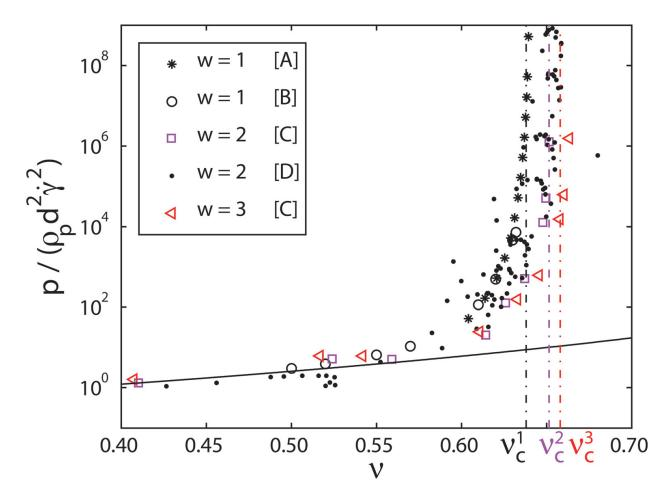
**Figure 2.** Steady state dimensionless pressure as a function of volume fraction for a simple shear flow of frictionless monodisperse rigid particles. Stars and circles represent simple shear simulations at constant pressure simulations for  $e_n = 0$  from data [A] and constant volume fraction for different  $e_n$  from data [B], respectively. Different colors refer to different coefficient of restitution as shown in the legend. Different lines are prediction using standard kinetic theory (SKT) as in Eqs. (1–3).

particles. As expected, the data from the two setups are in good agreement. We observe that the restitution coefficient  $e_n$  affects the dimensionless pressure strongly for volume fractions  $\nu < 0.6$ , which increases with increase in  $e_n$ . However, in the high volume fraction limit, the data for different  $e_n$  collapse on the limit curve diverging at  $\nu_c$ , that is,  $\nu$  ranging between 0.6 and the critical volume fraction  $\nu_c$ .

For the dilute case, a granular gas with high restitution coefficient, for example,  $e_n = 0.99$  will behave nearly like an ideal gas, that is, almost no energy loss during each particle-particle collision. Hence, the system will reach equilibrium with higher fluctuation velocity (proportional to the dimensionless pressure) for each particle. In the other extreme, for a restitution coefficient equal to 0, the particles lose all their energy at one collision. Such strong dissipation leads to a rather small pressure in the system. As v approaches the critical volume fraction, for rigid spheres, the mean free path available for particles decreases making it more difficult to move the particles by imposing shear. The frequency of the collisions and thus the pressure both increase since the free path decreases, diverging in the limit case. Once one reaches the critical volume fraction limit, the system is jammed, hence shear movement of particles without further deformation is not possible. The increase of the pressure for decreasing volume fraction (below 0.1), as the probability of collisions is reduced in the dilute case, is due to the collisional energy loss with a higher steady state pressure. As for the standard kinetic theory prediction, it captures the behavior below volume fractions 0.5 well, but fails for higher volume fractions. This is expected because the standard kinetic theory (SKT) does not take the critical volume fraction into account and thus leads to an underestimation of the pressure for high volume fractions.

#### 4.2. Influence of polydispersity

Figure 3 shows the variation of the nondimensional pressure with volume fraction for different polydispersity for constant pressure (data [A] and [C]), constant volume (data [B]) homogeneous shear flow simulations, together with the local shear band data from nonhomogeneous shear flows (data [D]). We observe that for low-to-moderate volume fractions, pressure is weakly increasing with volume fraction. The data from different shear setups and different polydispersity collapse and agree with the predictions of SKT. However, for higher volume fractions ( $\nu > 0.55$ ), pressure increases when approaching  $\nu_c$ . However, different polydispersity yields different  $v_c$  [66], so that the pressure decreases with increase in polydispersity, due to the increase in free space available for particle movement for higher polydispersity (in the cases studied here). In some cases, the small particles can move into the gaps between larger particles and form rattlers (rattlers do not contribute to the pressure as for mechanically stable contacts). Therefore, the critical volume fraction  $v_c$  increases with increase in polydispersity as shown by the vertical dashed lines, consistent with previous studies [66-68]. Note that the shear band data from nonhomogeneous split-bottom setup (data [D]) has more scattered than the others, due to the fluctuations of the local averaging over small volumes. But most of the data still follow exactly the same trend as the homogeneous shear data for same polydispersity. We also note that some data points, for example, for polydispersity w = 3, go beyond the critical volume fraction due to the fact that DEM particles are not

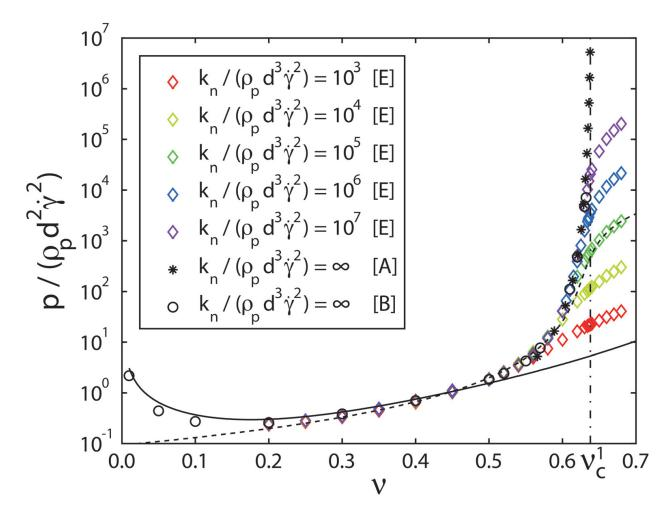


**Figure 3.** Steady state dimensionless pressure as a function of volume fraction for shear flow simulations of frictionless rigid particles with the same coefficient of restitution ( $e_n = 0.8$ ) but different polydispersity and different setups (data [A–D]) as shown in the legend. The solid line is the prediction of standard kinetic theory and the vertical dashed lines are the predictions of the critical volume fraction with different polydispersity as proposed in Refs. [66–68].

infinitely rigid (they have large but finite stiffness). This softness (and hence possibility of deformation) leads to flow above  $v_c$  and will be elaborated next.

#### 4.3. Effect of particle stiffness

In **Figure 4**, we show the dimensionless pressure as a function of volume fraction for various values of dimensionless particle stiffness, ranging from  $10^3$  to  $10^7$ . The vertical dashed line shows the monodispersed critical volume fraction as in **Figure 3**. For the sake of comparison, rigid cases (data [A] and [B]) are also plotted. As expected, for the rigid case, pressure diverges close to the critical volume fraction. For soft particles, the deviation from the rigid case is a function of particle stiffness and depending on the system volume fractions (even for the softest particles the deviation from the rigid limit is small for volume fractions smaller than 0.55). When decreasing the volume fraction below 0.5, all different stiffness data tend to collapse. The solid line is the same standard kinetic theory as in **Figure 3** where the assumption of rigid particle breaks down for volume fractions  $\nu > 0.5$ . And the horizontal dashed line is the prediction from extended rheological model in Eq. (6) using the fitting parameters taken from Ref. [49] for the data with dimensionless particle stiffness  $10^5$ . Our new extended dense

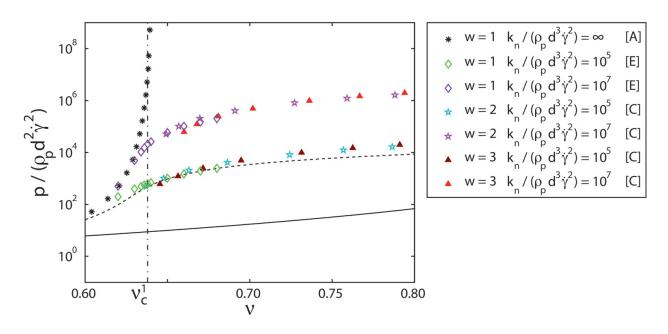


**Figure 4.** Steady state dimensionless pressure as a function of volume fraction for different values of dimensionless particle stiffness, using monodisperse particles, with restitution coefficient  $e_n = 0.7$ . Diamonds represent the data from constant volume simulations with data [A], [B], and [E] as suitable for monodisperse, frictionless spheres. The solid line is the prediction of standard kinetic theory and the dashed line is the critical volume fraction as also shown in **Figure 3**. The new horizontal dashed line is the prediction using Eq. (6) with  $I_c = 3.28$ ,  $p_c^* = 0.33$ , and  $v_c = 0.636$ .

rheological model smoothly captures the soft particles behavior even beyond the critical volume fraction and works perfectly between volume fraction 0.3 and 0.7.

#### 4.4. Combining both particle stiffness and polydispersity in the dense regime

**Figure 5** displays dimensionless pressure plotted against volume fraction for both constant volume (data [E]) and normal stress (data [C]) setups with three polydispersities and dimensionless contact stiffnesses, in the moderate to dense volume fraction regime. Diamonds represent constant volume simulation for monodisperse particles while stars and triangles refer to the constant pressure simulation data for polydispersity 2 and 3, respectively, and different color represent different particle stiffness. For  $\nu < 0.55$ , the data points from the two setups collapse and following the same trend as for the rigid case (**Figure 3**, data [A]). Interestingly, for the data above the critical volume fraction  $\nu_{cr}$  the pressure data for different polydispersity are found to collapse with a given dimensionless stiffness (both for  $10^5$  and  $10^7$ ). This indicates that once the system is jammed, the particle stiffness (deformation) determines the

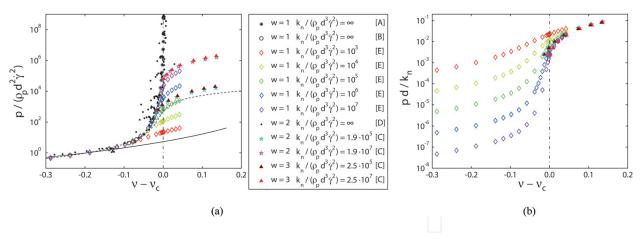


**Figure 5.** Steady state dimensionless pressure as a function of volume fraction in moderate to dense regime for simulations with different polydispersity and different particle stiffness as given in the legend. The lines are the same as in **Figure 4**.

pressure without much effect of the polydispersity of particles. The solid and dashed lines are the same lines as in **Figure 4**, but is given there as a guidance to the eye representing a reference to the connections. We observe the SKT solid line is not predicting the behavior at all while the extended dense rheology dashed line is qualitatively capturing the behavior even for volume fractions  $\nu > 0.7$ , but with considerable deviations. Note that there are small differences between the data from two setups and it is due to the small differences in the particles stiffness, and this will be elaborated in the next section.

#### 4.5. From dilute to dense, from "liquid" to "solid," universal scaling

**Figure 6** shows the pressure nondimensionalized in two possible ways (a) using shear rate and (b) using particle stiffness (as introduce in Section 2.1) plotted against the distance from the critical volume fraction for the data from different simulations using frictionless particles. **Figure 6a** shows a good data collapse for the volume fractions below the critical volume fraction (unjammed regime), or the so-called fluid regime. In the special case of nearly rigid particles or small confining stress, the scaled pressure diverges at the critical volume fraction, which indicates that the granular fluid composed of rigid particles under shear cannot reach a denser shear jammed state. For the data with softer particles, flow is possible even above the critical volume fraction. For low to moderate volume fractions (especially close to the critical volume fraction deviations are considerable. The data collapse in the low volume fraction is not strongly affected by particle stiffness, polydispersity, and shear setups, but was influenced by the restitution coefficient (see **Figure 2**). The "fluid" experiences the energy loss more prominent due to collisions.



**Figure 6.** Steady state pressure, as nondimensionalized by (a) shear rate and (b) particle stiffness plotted as a function of distance from the critical volume fraction,  $\nu$ - $\nu_c$ , for frictionless particles in different shear setups with different polydispersity and stiffness as shown in the legend. The lines are the same as in **Figure 4**.

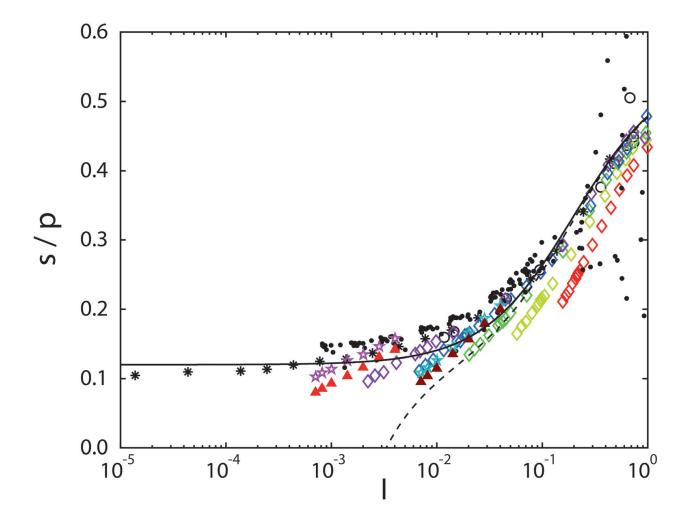
For larger volume fractions, the scaling does not collapse the data. Note the deviation between constant volume (data [E]) and constant pressure (data [C]) due to the small difference in the dimensionless stiffness as shown in the legend.

**Figure 6b** shows the same data but only the soft particle simulations ([C] and [E]) with pressure nondimensionalized by the particle stiffness. In this way, we observe a data collapse for high volume fractions,  $v > v_c$ , in agreement with the rate independent behavior as observed in other studies. This collapse of data for  $v > v_c$  indicates that above the critical volume fraction the steady state rheological behavior of soft granular media under shear is dominated mostly by particle stiffness, while the influences of polydispersity and restitution coefficient ( $e_n = 0.8$  in data [C] and  $e_n = 0.7$  in data [E]) are of minor importance. In this regime, the higher the volume fraction the more solid like the behavior, and hence the less influences come from other microparameters than stiffness. It is also important to mention that even though we presented the analysis for pressure only, the shear stress shows a similar quantitative behavior [49].

#### 4.6. So much for the granular rheology

While up to now, the focus was on understanding the relation between pressure and volume fraction, a granular rheology also must consider the shear stress.

**Figure 7** shows the steady state shear stress ratio,  $\mu = \tau/p$  (scaled by pressure, mostly referred as macroscopic friction), against inertial number for all the data discussed from **Figure 6a** (with different polydispersity, restitution coefficient, particle stiffness, as simulated in diverse numerical setups). It is important to realize that though both shear stress and pressure diverge close to the critical volume fraction point, their ratio does not. We observe the traditional  $\mu$ (I)-rheology as a basic trend. For low inertial number,  $\mu$  is almost independent of, *I*, and increases with increasing, *I*, for intermediate to large, *I*. Interestingly, although the qualitative trend of all the data is predicted by the traditional rheology, we still observe the deviations from the prediction in **Figure 7**. There are still many unveiled folders in the granular rheology like nonlocal behaviors, small shear rates diffusion, particle softness influence, etc., not to mention the complexity of including the frictional and cohesive granular media or/and with liquid



**Figure 7.** Steady state stress ratio (shear stress divided by pressure) versus inertial number, *I*, for data from different numerical setups as introduced in the legend of **Figure 6**, with different polydispersity, restitution coefficient, and particle stiffness. The black solid line shows the traditional  $\mu$ (I)-rheology from Eq. (4) with the fitting parameters  $\mu_0 = 0.12$ ,  $\mu_{\infty} = 0.55$ , and  $I_0 = 0.2$  for frictionless rigid particles (black symbols) [64]. The dashed line represents the prediction of the extended rheology from Eq. (5) using (data [E]) with  $p_0^* = 0.9$  [49].

bridges and suspensions. And also, the missing link between the dilute and dense granular rheological models is still a great challenge in the future.

#### 5. Conclusion

This chapter gives an overview of recent progress in understanding and theoretically describing the collective mechanical behavior of dissipative, deformable particles in different states, both fluid-like and solid-like. Particulate systems and granular matter display collisional, dilute and solid, mechanically stable states, either switching forth and back, or both at the same time. In which state the system resides depends not only on material properties like, for example, their discrete nature (elastic stiffness), the dissipation (restitution coefficient) or the size distribution (polydispersity) of the particles, but also on the density of the system and balance between the energy input by (shear) stress or strain-rate and the energy dissipation by collisions or plastic deformations. Realistic material properties like friction and cohesion as well as nonsphericals particles go beyond the scope of this chapter.

One extreme case of low and moderate density collisional flows (for weak to moderate dissipation and arbitrary polydispersity) is well described by standard kinetic theory (SKT) up to system volume fractions about 0.5, beyond which the elastic behavior of longer-lasting contacts becomes dominant. Open challenges involve very soft particles for which basic theoretical assumptions of kinetic theory fail, for example, due to multiple contacting particles.

The other extreme case of quasi-static flow of elastic, mechanically stable solid-like structures are approximately described by the classical  $\mu$ (I)-rheology in the limit of rigid particles, but require a softness correction for comparatively large confining stresses. Remarkably, dissipation, as quantified by the coefficient of restitution, dominates the collisional flows in the dilute regime, while the particle stiffness, the polydispersity, and the friction (data not shown here) are the controlling microparameters for denser quasi-static and jammed flows.

The mystery of bridging the gap between the collisional, dilute, and the denser quasi-static, elastic solid-like regimes is not completely solved yet. The particulate, microscopic states are well understood by particle simulations that via so-called micro-macro transition can guide the development of macroscopic, continuum constitutive relations that allow to predict the state and characteristics where a granular system resides in. A unified description that ranges from dilute to dense, from rapid to slow, from soft to rigid, etc., is still one of the great challenges of today's research.

This chapter provided a few methods and some phenomenology, as well as an overview of recent literature in this field, with theories that can describe the extremes. Various recent works attempted to combine those limit-cases and provide first combined, generalized theories that go beyond the classical states. However, due to dissipation, friction, cohesion, and nonsphericity of realistic materials, this poses still plenty of challenges for today's research. Our own ongoing research focuses on providing simple unified/generalized theories, also for systems with attractive forces and with anisotropic microstructures, which were not addressed in this chapter.

## Author details

Hao Shi<sup>1</sup>\*, Dalila Vescovi<sup>2</sup>, Abhinendra Singh<sup>3</sup>, Sudeshna Roy<sup>1</sup>, Vanessa Magnanimo<sup>1</sup> and Stefan Luding<sup>1</sup>

\*Address all correspondence to: h.shi-1@utwente.nl

1 Multi Scale Mechanics (MSM), Engineering Technology (ET), MESA+, University of Twente Enschede, the Netherlands

2 Department of Civil and Environmental Engineering, Politecnico di Milano, Milano, Italy

3 Benjamin Levich Institute, City College of New York, New York, USA

## References

- [1] Göncü F, Luding S. Effect of particle friction and polydispersity on the macroscopic stress–strain relations of granular materials. Acta Geotechnica. 2013;8(6):629-643
- [2] Kumar N, Luding S, Magnanimo V. Macroscopic model with anisotropy based on micromacro information. Acta Mechanica, 2014;**225**(8):2319-2343
- [3] Singh A. Micro-macro and rheology in sheared granular matter [PhD thesis]. The Netherlands: Universiteit Twente; 2014.
- [4] Jenkins J, Richman M. Grad's 13-moment system for a dense gas of inelastic spheres. In: The Breadth and Depth of Continuum Mechanics. Berlin, Heidelberg: Springer, 1986. pp. 647-669
- [5] Goldhirsch I. Stress, stress asymmetry and couple stress: From discrete particles to continuous fields. Granular Matter. 2010;**12**(3):239-252
- [6] Goldhirsch I. Rapid granular flows. Annual Review of Fluid Mechanics. 2003;35(1):267-293
- [7] Jenkins JT, Zhang C. Kinetic theory for identical, frictional, nearly elastic spheres. Physics of Fluids. 2002;14(3):1228-1235
- [8] Bagnold RA, editor. Experiments on a gravity-free dispersion of large solid spheres in a Newtonian fluid under shear. In: Proceedings of the Royal Society of London A: Mathematical, Physical and Engineering Sciences; 1954: The Royal Society.
- [9] Da CF, Emam S, Prochnow M, Roux J-N, Chevoir F. Rheophysics of dense granular materials: Discrete simulation of plane shear flows. Physical Review E. 2005;**72**(2):021309
- [10] Lois G, Lemaître A, Carlson JM. Numerical tests of constitutive laws for dense granular flows. Physical Review E. 2005;72(5):051303
- [11] Pouliquen O. Scaling laws in granular flows down rough inclined planes. Physics of Fluids. 1999;11(3):542-548
- [12] Silbert LE, Ertas D, Grest GS, Halsey TC, Levine D, Plimpton SJ. Granular flow down an inclined plane: Bagnold scaling and rheology. Physical Review E. 2001;64(5):051302
- [13] di Prisco C, Imposimato S. Experimental analysis and theoretical interpretation of triaxial load controlled loose sand specimen collapses. Mechanics of Cohesive, Frictional Materials. 1997;2(2):93-120
- [14] Kolymbas D. Constitutive modelling of granular materials. Berlin, Heidelberg: Springer; 2012.
- [15] Perzyna P. Fundamental problems in viscoplasticity. Advances in Applied Mechanics. 1966;9:243-377
- [16] Roux J-N, Combe G. Quasistatic rheology and the origins of strain. Comptes Rendus Physique. 2002;**3**(2):131-140
- [17] Wood DM. Geotechnical modelling. London and New York: Spon Press; 2004.

- [18] Schofield A, Wroth P. Critical state soil mechanics. New York: McGraw-Hill; 1968.
- [19] Campbell CS. Granular shear flows at the elastic limit. Journal of Fluid Mechanics. 2002;**465**: 261-291
- [20] Ji S, Shen HH. Characteristics of temporalspatial parameters in quasisolid-fluid phase transition of granular materials. Chinese Science Bulletin. 2006;51(6):646-654
- [21] Ji S, Shen HH. Internal parameters and regime map for soft polydispersed granular materials. Journal of Rheology. 2008;52(1):87-103
- [22] Chialvo S, Sun J, Sundaresan S. Bridging the rheology of granular flows in three regimes. Physical Review E. 2012;85(2):021305
- [23] MiDi G. On dense granular flows. The European Physical Journal E. 2004;14(4):341-365
- [24] Pouliquen O, Cassar C, Jop P, Forterre Y, Nicolas M. Flow of dense granular material: Towards simple constitutive laws. Journal of Statistical Mechanics: Theory and Experiment. 2006;2006(07):P07020
- [25] Gray J, Edwards A. A depth-averaged-rheology for shallow granular free-surface flows. Journal of Fluid Mechanics. 2014;755:503-534
- [26] Berger N, Azéma E, Douce J-F, Radjai F. Scaling behaviour of cohesive granular flows. EPL (Europhysics Letters). 2016;112(6):64004
- [27] Daniel RC, Poloski AP, Sáez AE. A continuum constitutive model for cohesionless granular flows. Chemical Engineering Science. 2007;62(5):1343-1350
- [28] Jop P, Forterre Y, Pouliquen O. A constitutive law for dense granular flows. Nature. 2006;441(7094):727-730
- [29] Jop P. Hydrodynamic modeling of granular flows in a modified Couette cell. Physical Review E. 2008;77(3):032301
- [30] Singh A, Magnanimo V, Saitoh K, Luding S. The role of gravity or pressure and contact stiffness in granular rheology. New Journal of Physics. 2015;17(4):043028
- [31] Roy S, Singh A, Luding S, Weinhart T. Micro–macro transition and simplified contact models for wet granular materials. Computational Particle Mechanics. 2016;3(4):449-462
- [32] Roy S, Luding S, Weinhart T. A general(ized) local rheology for wet granular materials. New Journal of Physics. 2017;19:043014.
- [33] Brilliantov NV, Pöschel T. Kinetic theory of granular gases. New York: Oxford University Press; 2004.
- [34] Garzó V, Dufty JW, Hrenya CM. Enskog theory for polydisperse granular mixtures. I. Navier-Stokes order transport. Physical Review E. 2007;76(3):031303
- [35] Garzó V, Hrenya CM, Dufty JW. Enskog theory for polydisperse granular mixtures. II. Sonine polynomial approximation. Physical Review E. 2007;76(3):031304

- [36] Goldhirsch I. Introduction to granular temperature. Powder Technology. 2008;**182**(2):130-136
- [37] Pöschel T, Luding S. Granular gases. Berlin, Heidelberg: Springer; 2001.
- [38] Goldhirsch I, Sela N. Origin of normal stress differences in rapid granular flows. Physical Review E. 1996;54(4):4458
- [39] Garzó V, Dufty J. Dense fluid transport for inelastic hard spheres. Physical Review E. 1999;**59**(5):5895
- [40] Alam M, Willits JT, Arnarson BÖ, Luding S. Kinetic theory of a binary mixture of nearly elastic disks with size and mass disparity. Physics of Fluids. 2002;14(11):4085-4087
- [41] Berzi D, Vescovi D. Different singularities in the functions of extended kinetic theory at the origin of the yield stress in granular flows. Physics of Fluids. 2015;27(1):013302
- [42] Goldshtein A, Shapiro M. Mechanics of collisional motion of granular materials. Part 1. General hydrodynamic equations. Journal of Fluid Mechanics. 1995;282:75-114
- [43] Lun C. Kinetic theory for granular flow of dense, slightly inelastic, slightly rough spheres. Journal of Fluid Mechanics. 1991;233:539-559
- [44] Lun C, Savage S. A simple kinetic theory for granular flow of rough, inelastic, spherical particles. Journal of Applied Mechanics. 1987;54(1):47-53
- [45] Pöschel T, Buchholtz V. Molecular dynamics of arbitrarily shaped granular particles. Journal de physique I. 1995;5(11):1431-55
- [46] Garzó V, Dufty JW. Hydrodynamics for a granular binary mixture at low density. Physics of Fluids. 2002;14(4):1476-1490
- [47] Jenkins JT. Dense shearing flows of inelastic disks. Physics of Fluids. 2006;18(10):103307
- [48] Jenkins JT. Dense inclined flows of inelastic spheres. Granular Matter. 2007;10(1):47-52
- [49] Vescovi D, Luding S. Merging fluid and solid granular behavior. Soft Matter. 2016;**12**(41): 8616-8628
- [50] Rognon PG, Roux J-N, Naaïm M, Chevoir F. Dense flows of bidisperse assemblies of disks down an inclined plane. Physics of Fluids. 2007;19(5):058101
- [51] Kamrin K, Koval G. Nonlocal constitutive relation for steady granular flow. Physical Review Letters. 2012;108(17):178301
- [52] Luding S, Singh A, Roy S, Vescovi D, Weinhart T, Magnanimo V, editors. From particles in steady state shear bands via micro-macro to macroscopic rheology laws. In: Li X, Feng Y, Mustoe G (eds) Proceedings of the 7th International Conference on Discrete Element Methods DEM 2016 Springer Proceedings in Physics; 2017. Singapore: Springer.
- [53] Cundall PA, Strack OD. A discrete numerical model for granular assemblies. Geotechnique. 1979;**29**(1):47-65

- [54] Hartkamp R, Todd B, Luding S. A constitutive framework for the non-Newtonian pressure tensor of a simple fluid under planar flows. The Journal of Chemical Physics. 2013;138(24):244508
- [55] Hartkamp R, Ghosh A, Weinhart T, Luding S. A study of the anisotropy of stress in a fluid confined in a nanochannel. The Journal of Chemical Physics. 2012;137(4):044711
- [56] González S, Thornton AR, Luding S. An event-driven algorithm for fractal cluster formation. Computer Physics Communications. 2011;**182**(9):1842-1845.
- [57] Radjai F, Richefeu V. Contact dynamics as a nonsmooth discrete element method. Mechanics of Materials. 2009;41(6):715-728
- [58] Luding S. Introduction to discrete element methods: Basic of contact force models and how to perform the micro-macro transition to continuum theory. European Journal of Environmental and Civil Engineering. 2008;12(7-8):785-826
- [59] Shäfer J, Dippel S, Wolf D. Force schemes in simulations of granular materials. Journal de physique I. 1996;6(1):5-20
- [60] Weinhart T, Thornton AR, Luding S, Bokhove O. From discrete particles to continuum fields near a boundary. Granular Matter. 2012;14(2):289-294
- [61] Shi H, Luding S, Magnanimo V. Limestone Powders Yielding and Steady State Resistance under shearing with different testers. in: 2nd International Conference on Powder, Granule and Bulk, 2016 (PGBSIA 2016), India, Jaipur. 2016.
- [62] Weinhart T, Hartkamp R, Thornton AR, Luding S. Coarse-grained local and objective continuum description of three-dimensional granular flows down an inclined surface. Physics of Fluids. 2013;25(7):070605
- [63] Singh A, Magnanimo V, Saitoh K, Luding S. Effect of cohesion on shear banding in quasistatic granular material. Physical Review E. 2014;90(2):022202
- [64] Peyneau P-E, Roux J-N. Frictionless bead packs have macroscopic friction, but no dilatancy. Physical Review E. 2008;78(1):011307
- [65] Chialvo S, Sundaresan S. A modified kinetic theory for frictional granular flows in dense and dilute regimes. Physics of Fluids. 2013;25(7):070603
- [66] Ogarko V, Luding S. Equation of state and jamming density for equivalent bi-and polydisperse, smooth, hard sphere systems. The Journal of Chemical Physics. 2012;136(12): 124508
- [67] Ogarko V, Luding S. Prediction of polydisperse hard-sphere mixture behavior using tridisperse systems. Soft Matter. 2013;9(40):9530-9534
- [68] Kumar N, Imole OI, Magnanimo V, Luding S. Effects of polydispersity on the micromacro behavior of granular assemblies under different deformation paths. Particuology. 2014;12:64-79



IntechOpen